POWERTRAIN RELIFE PLUS



MACHINE REBUILD PROGRAM





John Deere Powertrain ReLife Plus MACHINE REBUILD PROGRAM

Extend the life of your machine with John Deere Powertrain ReLife Plus. Design a comprehensive and flexible machine-rebuild solution that protects your bottom line — and keeps you moving forward.

The John Deere Powertrain ReLife Plus program extends the life of your machine with:

- A thorough machine inspection by a certified technician.
- A complete set of John Deere Reman powertrain components.
- A John Deere Powertrain ReLife Plus warranty.

Plus, your John Deere dealer will help you understand the inspection results so you can tailor the program precisely to your needs and optimize your total owning and operating costs.

- + QUALITY PRODUCTS
- + SUPERIOR SUPPORT
- + THE POWER OF CHOICE

Visit JohnDeere.com/ReLife to learn how your dealer can maximize your machine's uptime.

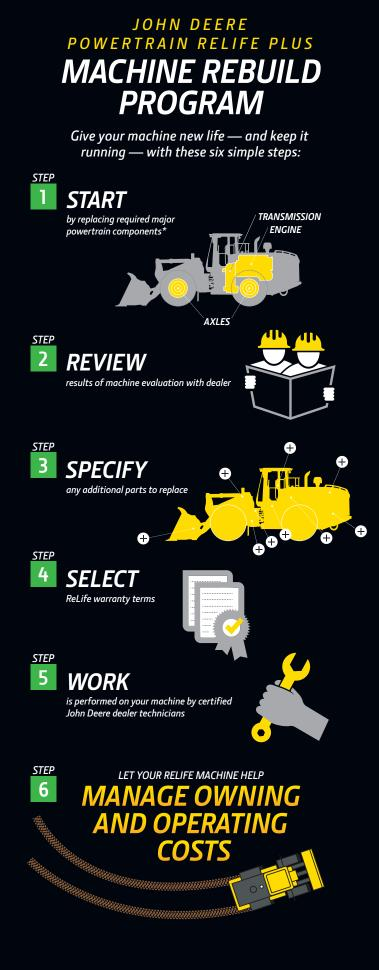
CUSTOMIZED REBUILD SOLUTIONS, TAILOR-MADE TO YOUR BUSINESS

No two operations are the same, and you need options to minimize your costs while maximizing your productivity.

The John Deere Powertrain ReLife Plus program provides you with one more option to extend the life of your equipment without compromising the performance and reliability you have come to expect from it.


Starting with a fresh set of remanufactured major powertrain components, the Powertrain ReLife Plus program allows you to build on that strong foundation to create a customized repair plan unique to that particular machine. Certified technicians conduct a thorough inspection of your machine to help you identify where investments are needed to give it new life while still giving you the flexibility to consider work to the less critical areas of the machine.

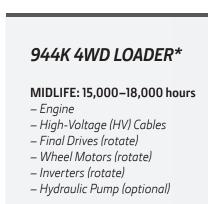
HERE'S HOW IT WORKS:



POWERTRAIN RELIFE PLUSMODELS AND COMPONENTS

The following images show the major powertrain components required for replacement in order to qualify for a Powertrain ReLife Plus Extended Warranty.* Component-rebuild options available at John Deere Certified Rebuild Centers.





RELIFE: 30,000-36,000 hours

- Engine
- HV Cables
- Final Drives (rebuild)
- Wheel Motors (inspect)
- Inverters (inspect)
- Hydraulic Pump (optional)

No planned replacement for electric motors, generators, or inverters.



4WD LOADERS


MODELS:

644J-844J 644K-944K 644L-844L AH 644-724 G/P/X

- Engine
- Transmission
- Axles
- Main Hydraulic Pump (optional)



Models do not cover every product identification number. See your dealer for program details.



 ${\it Models\ do\ not\ cover\ every\ product\ identification\ number.\ See\ your\ dealer\ for\ program\ details.}$

